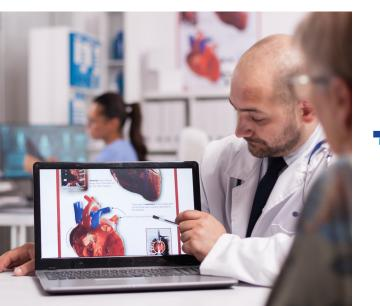
Outpatient radiology and imaging services

- Computed tomography (256-slice Drive CT scanner)
- Advanced CT 3D reconstruction technology
- Computed tomography angiography (CTA)
- CTA vascular
- Semi-automated maximum intensity projection (MIP) images
- CT cardiac calcium scoring screening
- Magnetic resonance imaging (MRI)
- General radiology services

Non-invasive cardiology

- Echocardiography (EPIQ 3D cardiac ultrasound)
- 2D and 3D echocardiography (cardiac ultrasound)
- Contrast-enhanced echocardiography





Make an appointment with us today. 903.870.0797 BaylorSherman.com




3601 N. Calais Street, Sherman, TX 75090

Baylor Scott & White Surgical Hospital at Sherman complies with applicable Federal civil rights laws and does not discriminate on the basis of race, color, national origin, age, disability, or sex. Baylor Scott & White Surgical Hospital at Sherman is a facility in which physicians have an ownership or investment interest. The list of physician owners or investors is available to you upon request. @2021 Baylor Scott & White Health 99–ALL–385673 KDP

Cardiovascular imaging

A revolutionary advancement in detecting heart disease

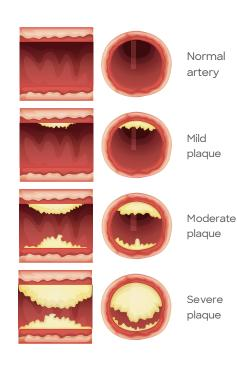




Whether you're looking to reduce your risk for heart disease or build back your heart health, our cardiovascular care experts provide the care you need, close to your home.

What is coronary artery disease?

Our bodies deposit fatty material called lipids inside our blood vessels and then gradually solidify these deposits with calcium. These "plaques" are what cause coronary artery disease.



What is calcium scoring?

A fairly direct relationship exists between the amount of calcified plaque and the total amount of coronary artery disease. Using high-tech CT scanners, we can now measure the amount of hard, calcified plaques. Multi-slice CT scanners are the latest innovation in Computed Tomography (CT) machines. They take more detailed pictures in a fraction of the time of previous CT scanners.

You might consider a calcium score scan if you have:

- An abnormal EKG
- Hypertension
- Diabetes
- High cholesterol
- Heart disease in your family
- Smoke or have smoked in the past
- Experience chest pain

A calcium score test is not advised if you are pregnant.



Multiple slice CT is quick and convenient

- Patients can remain in street clothing for the test.
- No preparation is required.
- Images are taken during three short breath holds.
- No injections or blood draws are needed.
- The entire examination takes less than 5 minutes.

Your calcium score report will include:

- A total calcium score with references to score ranges for your age group
- Individual scores for the major coronary arteries Images of your heart

The report will give you a disease category with some basic suggestions about how to best manage your heart health.

Make an appointment with us today. 903.870.0797 BaylorSherman.com